

SEB Nordic Seminar 2019 Sustainability as a business opportunity 8 January 2019

CFO Lars Jensen Royal Unibrew A/S





Strong development on our strategic agenda

Maintaining the good momentum in the business

High level of M&A activities

- Integrations of Lorina and Terme di Crodo are progressing as planned
- Distribution of Nohrlund cocktails for the on-trade segment commenced in Q4
- Approval of CULT acquisition with the Danish competition authorities awaiting

Strong focus on price/pack strategies and premiumization

- Craft and specialty remain a key focus area with investments in new tap wall system at restaurants and bars and opening of our new Anarkist brewpub earlier this year
- High level of new product line extensions launched both domestically and abroad

Investments in commercial initiatives to improve sales and brands

- Successful development within our sponsored events
- Key brand initiatives with new packaging formats for our Crodo products in Italy, Supermalt Ginger beer in the UK, Jaffa low-sugar range in Finland and non/low alcohol products with Royal Organic 2.3% and Heineken 0.0%
- Continued investments to increase our commercial presence internationally







Net revenue of DKKm 5,624 after 9 months 2018 (+16%)

EBIT margin improved to 19.4% after 9 months 2018

Volume up 10.5% to 8.4m HL from 7.6m HL last year

Overall market shares improved in the third quarter; mainly due to superior logistical agility in a fast-moving market

Strong cash flow after 9 months with DKKm1,034

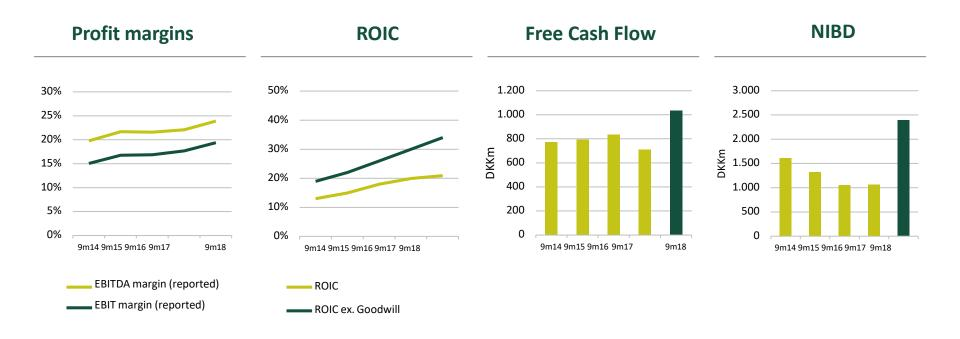
Full year outlook adjusted slightly upwards

- Net Revenue DKKm 7,200 7,300
- EBITDA DKKm 1,660 1,685
- EBIT DKKm 1,315 1,340





Strong key figure performance





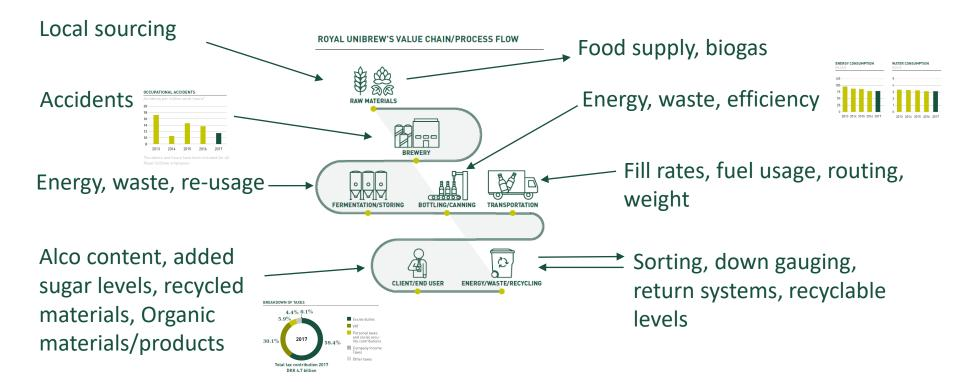


mDKK	Outlook Nov 2018	Outlook Aug 2018	Outlook July 2018	Outlook June 2018	Outlook March 2018	Actual 2017
Net revenue	7,200 – 7,300	7,000 - 7,200	6,900 - 7,100	6,800 - 7,000	6,650 - 6,900	6,384
EBITDA*	1,660 – 1,685	1,625 - 1,675	1,560 - 1,635	1,550 - 1,625	1,450 - 1,550	1,362
EBIT	1,315 – 1,340	1,275 - 1,325	1,200 - 1,275	1,190 - 1,265	1,090 - 1,190	1,069

^{*} Implementation of IFRS 16 is expected to effect the EBITDA result positively in 2018 with approx. DKK 50m



Sustainability agenda as a business driver







Earnings increase in all segments

Western Europe

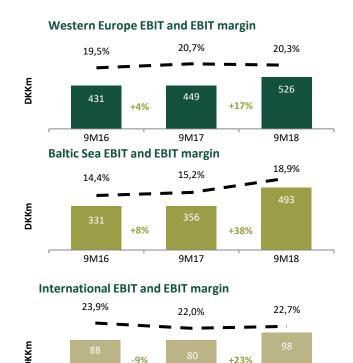
- Volume +18% (Q3: +28%), Revenue +19% (Q3:+27%), EBIT growth +17%
- Denmark & Germany
 - Growth supported by a warm summer; underlying consumption estimated to remain unchanged
 - Increased value market shares across categories in Denmark
- South Europe
 - Adjusted for acquisitions revenue declined organically by 3% in the first nine months
 - Consumer cautiousness and poor summer weather slowed down beverage consumption in Italy

Baltic Sea

- Volume +5% (Q3:+18%), Revenue +12% (Q3: +20%), EBIT growth +38%
- Finland
 - Strong product/mix changes in Finland and an extraordinary warm summer supported strong growth
 - Increased demand in retail due to recent changes in alcohol legislation
 - Earnings benefitted from better product mix
- Baltics
 - Growth in non-alcohol segment and new product innovation supported strong growth
 - Market shares are estimated to have increased in non-alcohol, while beer market share remains unchanged
 - Beer consumption in the Baltics continues to be in decline due to recent years' legislation changes

International

- Volume +16% (Q3: +35%), Revenue +18% (Q3: +44%), EBIT growth +23%
 - Excluding Lorina and Terme di Crodo acquisitions revenue grew by 12% (Q3: +31%)
 - Good growth in malt and beer due to better market mix; currencies remain a challenge



9M17

9M18

9M16



Strong financial performance

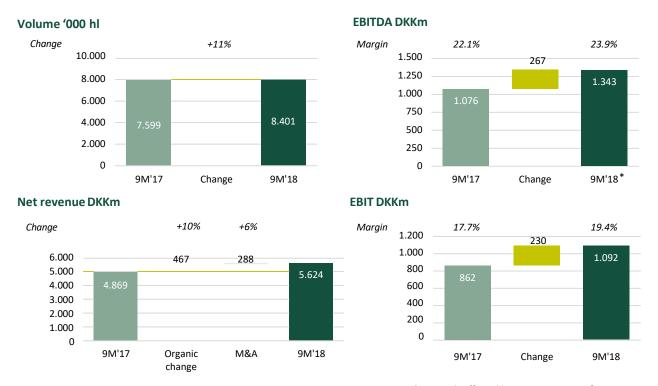
mDKK	9M2018	9M2017	Change	
P&L ITEMS				
Net revenue	5,624	4,869	755	
Gross margin	53.2%	52.5%	0.7pp	
EBITDA	1,343*	1,096	267	
EBITDA margin	23.9%	22.1%	1.8рр	
EBIT	1,092	862	230	
EBIT margin	19.4%	17.7%	1.7pp	
Profit before tax	1,080	853	227	
Net profit	852	668	184	

	mDKK	9M2018	9M2017	Change
_	BALANCE SHEET ITEMS			
	Net interest bearing debt	2,397	1,062	1,335
	Net working capital	-895	-802	-93
	Total assets	8,161	6,130	2,032
	Equity	2,767	2,800	-33
	Equity ratio	34%	46%	-12pp
	Invested capital	5,588	4,103	1,485
	ROIC ex. goodwill	34%	30%	4рр
	ROIC incl. goodwill	21%	20%	1рр

^{*} Positively effected by approx. DKK 40m from IFRS 16 implementation



Positive development on all parameters

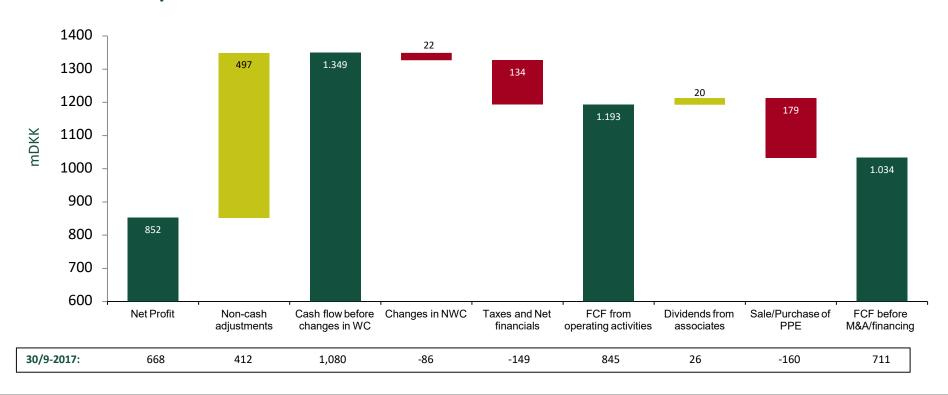


^{*} Positively effected by approx. DKK 40m from IFRS 16 implementation



Strong cash flow generation

Cash Flow Sept 30th 2018







This Interim Report contains forward-looking statements, including statements about the Group's sales, revenues, earnings, spending, margins, cash flow, inventory, products, actions, plans, strategies, objectives and guidance with respect to the Group's future operating results. Forward-looking statements include, without limitation, any statement that may predict, forecast, indicate or imply future results, performance or achievements, and may contain the following words or phrases "believe, anticipate, expect, estimate, intend, plan, project, will be, will continue, likely to result, could, may, might", or any variations of such words or other words with similar meanings. Any such statements involve known and unknown risks, estimates, assumptions and uncertainties that could cause the Group's actual results, performance, or industry results to differ materially from the results expressed or implied in such forward-looking statements. The Group assumes no obligation to update any such forward-looking statements to reflect actual results, changes in assumptions or changes in other factors affecting such forward-looking statements.

Some important risk factors that may have direct bearing on the Group's actual results include, but are not limited to: economic and political uncertainty (including interest rates and exchange rates), financial and regulatory developments, development in the demand for the Group's products, introduction of and demand for new products, the competitive environment and the industry in which the Group operates, changes in consumer preferences, increasing industry consolidation, the availability and pricing of raw materials and packaging materials, cost of energy, production- and distribution-related issues, information technology failures, breach or unexpected termination of contracts, price reductions resulting from market-driven price reductions, determination of fair value in the opening balance sheet of acquired entities, litigation, environmental issues and other unforeseen factors.

New risk factors can emerge in the future, which the Group cannot predict. Furthermore, the Group cannot assess the impact of each factor on the Group's business or the extent to which any individual risk factor, or combination of factors, may cause results to differ materially from those contained in any forward-looking statement. Accordingly, forward-looking statements should not be relied on as a prediction of actual results.