







ANNUAL REPORT 2009

5 March 2010



Highlights 2009

- Profitability significantly improved, considerably reduced debt level
- Solid performance of key brands
- Delivery on all 2009 Key Strategic Priorities
- Restructuring initiatives successfully implemented
- New management board in place
- New shareholder structure following rights issue
- Well prepared for 2010; outlook lifted





- Trading performance 2009
- Reporting on Key Strategic Priorities
- Business area review
- Financial results
- Outlook 2010
- Royal Unibrew going forward



Increased earnings despite lower volumes

- Lower sales volume 6.6m HL, or 12% lower than in 2008 (7.5m HL)
 - 2/3 due continued weakness on markets; 1/3 due managed reduction of private label and discount products and disposal of Koszalin brewery and related brands
 - Market share for branded products on key markets in general maintained
- Lower net revenue DKK 3,816m, or 9% lower than last year (DKK 4,179m)
 - Weaker PLN and termination of private label sales drive 3%-points net revenue reduction
 - Better product and market mix
 - Continued intense price competition in Northern Europe
- But significantly better financial performance
 - EBITDA before special items DKK 460m; previously: DKK 425 – 450m (2008: DKK 337m)
 - EBIT before special items DKK 243m; previously:
 DKK 210 235m (2008: DKK 135m)
 - Margins improved: Gross margin + 0.3 PP, profit margin* + 3.2 PP
 - Free cash flow DKK 374m (2008: DKK -356m)
 - Net interest bearing debt reduced by DKK 775m to DKK 1,416m
 - NIBD/EBITDA before special items at 3.1x at year end
 - Significant headroom to covenants



^{*}EBIT before special items



- Trading performance 2009
- Reporting on Key Strategic Priorities
- Business area review
- Financial results
- Outlook 2010
- Royal Unibrew going forward



Delivery on all 2009 Key Strategic Priorities

Poland

- Focus sales and marketing in terms of geography and brands – *Done*
- Consolidate production network structure by closing Koszalin brewery – **Done**
- Expected redundancies 140 employees *Done*
- Further re-focus and restructuring In process

Denmark

- Simplification through structural, operational and organizational changes *Done*
- Expected redundancies 100 employees *Done*
- Transfer admin and planning functions from Aarhus to Faxe to further simplify operations – Completed as planned by end of Q1 2010

Latvia and Lithuania

- Establish single operating management to leverage regional strengths **Done**
- Alignment of capacity to demand and new structure reduction of staff by 215 FTE – *Done*
- Leverage resources and capabilities within "back office" functions *Done*

Debt level management

- Rigorous working capital management Done
- Reduce capex Done
- Address capital structure Done
- Divestiture of Caribbean breweries Closed February 2010





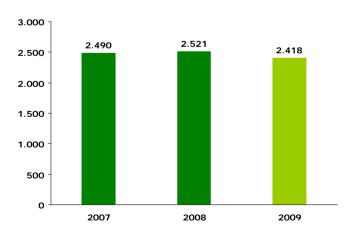
- Trading performance 2009
- Reporting on Key Strategic Priorities
- Business area review
- Financial results
- Outlook 2010
- Royal Unibrew going forward



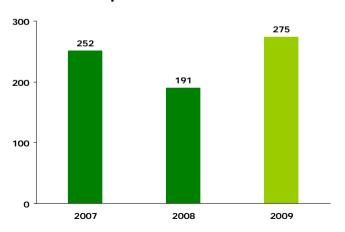
Western Europe

- Volume down 10%; net revenue down 4% to DKK 2,418m (DKK 2,521m)
- EBIT before Special Items increased 44% to DKK 275 (DKK 191m). Profit margin at 11.4% (+3.8 PP)
- Denmark: Branded beer market declined by 7% and branded soft drinks market declined by 6%. RU's beer sales volume - adjusted for discontinued low margin private label products - decreased by 4%. Sales mix changes from HoReCa towards retail. Market share increases for soft drinks, slight reduction for beer products
- Italy: Net revenue increased 2% despite 1% decline in volume. Ceres Strong Ale increased sales volume and gained market share in both HoReCa and Retail segments
- Border trade and Germany: Despite 4% drop in volume, net revenue increased 2% due to better product mix and increased list prices

Net revenue DKKm



EBIT before special items DKKm

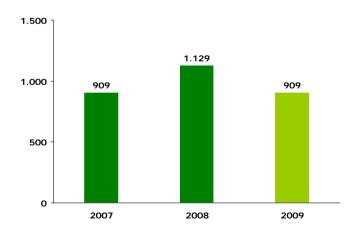




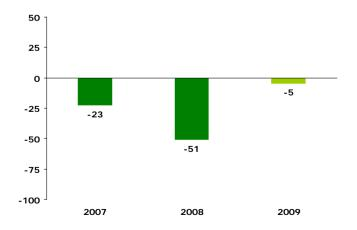
Eastern Europe

- Volume down 13%; net revenue down 20% to DKK 909 m (DKK 1,129m). FX (PLN) 7 pp of net revenue decline
- EBIT before Special Items at DKK -5m (DKK -51). Profit margin at -0.6% (-4.5%)
- **Lithuania**: Beer market down by 9%, JNSD market down by 25%. Combined RU volume down by 10%. Excise tax and list prices increased early 2009. Share gains within juice and maintained share within branded beer. Launch of Tauras in new profile bottle and line extensions. Result in line with last year despite lower volumes
- Latvia: Juice market down by 27%. Beer market slightly up. Excise tax, VAT and list prices increased. Combined RU volume down by 29%. RU's market shares for branded beer increased and juice were maintained. Result better than expected and last year due to effective cost management
- **Poland**: Overall beer market down by around 5%. Excise taxes increased. RU's volume up by 6%. Adjusted for Koszalin brewery disposal, volume increased by 12%. Net revenue (DKK) down by 14%, however adjusted for FX and Koszalin sale, up by 20%. Performance in Poland as expected

Net revenue DKKm



EBIT before special items DKKm

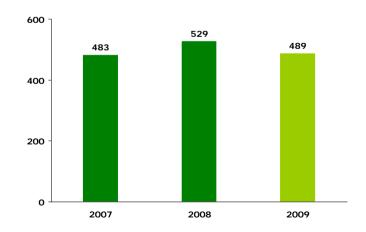




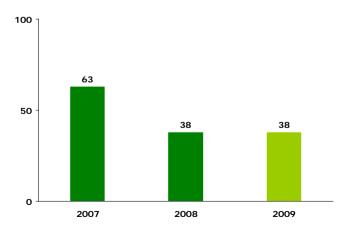
Malt and Overseas Markets

- Volume down 16%; net revenue down 8% to DKK 489m (DKK 529m). Increased prices and positive FX (USD) reduced impact of volume reduction
- EBIT before Special Items at DKK 38m (DKK 38m). Profit margin at 7.7% (7.2%)
- Export and license business: Volumes generally lower than last year due to continued weak markets, tighter credit management and de-stocking. Caribbean distribution businesses on Guadeloupe and Martinique performed better than expected and better than last year despite the Q1 general strike in Guadeloupe
- Caribbean breweries: Markets continued to be negatively impacted by the weak US economy. Market shares maintained

Net revenue DKKm



EBIT before special items DKKm





- Trading performance 2009
- Reporting on Key Strategic Priorities
- Business area review
- Financial results
- Outlook 2010
- Royal Unibrew going forward



Results 2009

DKKm	2009	2008
Net revenue	3,816.4	4,178.7
EBITDA before special items	460,5	337,4
EBIT before special items	243.3	134.9
Margin	6.4%	3.2%
Special items, net	-34.9	-50.1
EBIT*	208.4	84.8
Net financial items	-131.8	-82.7
Profit before tax	76.6	2.1
Consolidated profit	52.5	-28.1

^{*} Note: 2008 full year Profit before financial items is DKK -300m after impairment charge of DKK 385m; 2008 Profit before tax is DKK -453m after total impairment of DKK 455m, hereof impairment on financial items of DKK 70m. Total 2008 impairment of DKK 455m



Free Cash Flow

Free cash flow of DKK 374m (DKK -356m)

Components:

Cash operating profit after interest, dividends and taxes of DKK 295.8m (DKK 23.8m)

Net working capital decrease of DKK 230.1m (2008: decrease of DKK 93.7m)

Net investments of DKK 151.7m (DKK 473.7m) driven by completion of projects initiated in 2008

DKKm	2009	2008
EBITDA before special items	460.5	337.4
Cash impact from special items	-49.6	-82.8
Non-cash operating items	-0.5	7.2
Interest payments	-140.3	-117.9
Dividends received	12.7	14.3
Tax Payments	13.0	-134.4
Cash flow from operations before working capital	295.8	23.8
Receivables	143.4	51.6
Inventories	175.7	-81.6
Creditors	-89.0	123.7
Change in working capital	230.1	93.7
Net investments	-151.7	-473.7
Free cash flow	374.2	-356.2



Balance sheet

DKKm	31 December 2009	31 December 2008
Intangible assets	479.9	486.4
Fixed assets	2,013.7	2,079.4
Financial assets	180.5	177.1
Current assets	815.6	1,308.5
Total assets	3,489.7	4,051.4
Equity	995.1	574.8
Non current liabilities	1,680.7	1,882.9
Current liabilities	813.9	1,593.7
Total equity and liabilities	3,489.7	4,051.4
Net interest bearing debt	1,416.3	2,191.9
Net working Capital	-84.6	186.1



Net Interest Bearing Debt and Capital Structure

- Rights issue successfully completed in December 2009 providing net proceeds of DKK 394m
- Current bank facilities and mortgage debts
 - Bank facilities of DKK 773m
 - Mortgage debts of DKK 735m
 - Committed bank facility in place until 31. March 2012
 - End 2008 NIBD was DKK 2.2b
 - End 2009 NIBD was DKK 1.4b
- Lines
 - Cash and available credit facilities of DKK 480m
 after credit line reduction of DKK 845m
 - Additional line reductions contemplated to further reduce financing costs
- All covenants met at 31 December 2009 with significant headroom





Shareholder structure

Shareholders as per announcements	End February 2010	End February 2009
Chr. Augustinus Fabrikker, Denmark	10.4%	-
ATP, Denmark*	9.3%	6.0%
Stodir, Iceland	5.9%	20.5%
Skagen AS, Norway	5.6%	-
Artio International Equity Fund, USA	-	11.2%
LD, Denmark	-	5.8%
Kas Depository Trust Company, Holland	-	5.0%
Largest shareholders, total	31.2%	48.5%

^{*}According to ATP' Annual Report 2009



- Trading performance 2009
- Reporting on Key Strategic Priorities
- Business area review
- Financial results
- Outlook 2010
- Royal Unibrew going forward



Outlook 2010*

DKKm	Outlook 2010 March 2010	Outlook 2010 November 2009
Net revenue	3,400 – 3,600	3,400 – 3,600
EBITDA	475 – 525	450 - 500
EBIT	275 – 325	250 - 300
Profit before tax	205 - 255	180 - 230

2009
3,816
411
208
76

NIBD	1.000	1.200
NIBD/EBITDA	1.9x - 2.1x	2.4x - 2.7x

Long term objective: Achieving an EBIT-margin of approximately 10%

^{1.416} 3.4x

^{*2010} figures exclude Caribbean breweries, which annually contributed net revenue of DKK 150m; EBITDA of DKK 30m. Proceeds from the rights issue and the Caribbean sale is included.



- Trading performance 2009
- Reporting on Key Strategic Priorities
- Business area review
- Financial results
- Outlook 2010
- Royal Unibrew going forward



Royal Unibrew going forward

- Royal Unibrew well positioned following 2009 key strategic initiatives
- The 2010 agenda:
 - Consolidate and further optimise the effects of the 2009 initiatives
 - Continue focusing of the business
 - Navigate volatile markets characterized by consumer uncertainty and restraint
 - Invest in and strengthen business development through selected growth initiatives





Contact details



Henrik Brandt CEO



Peter Ryttergaard CFO



Hans Savonije Executive Director Northern Europe

Royal Unibrew A/S

Faxe Allé 1 DK-4640 Faxe

Denmark

Telephone: +45 56 77 15 13 Facsimile: +45 56 71 47 64

www.royalunibrew.com investorrelations@royalunibrew.com



Disclaimer

This announcement contains "forward-looking statements". Undue reliance should not be placed on forward-looking statements because they relate to and depend on circumstances that may or may not occur in the future and actual results may differ materially from those in forward-looking statements. Forward-looking statements include, without limitation, statements regarding our business, financial circumstances, strategy, results of operations, financing and other plans, objectives, assumptions, expectations, prospects, beliefs and other future events and prospects. We undertake no obligation, and do not intend to publicly update or revise any of these forward-looking statements, whether to reflect new information or future events or circumstances or otherwise.