

Royal Unibrew A/S

SEB Nordic Seminar, Copenhagen

by Henrik Brandt, President & CEO 9 January 2014





Royal Unibrew's goal is to be an efficient regional beverage player

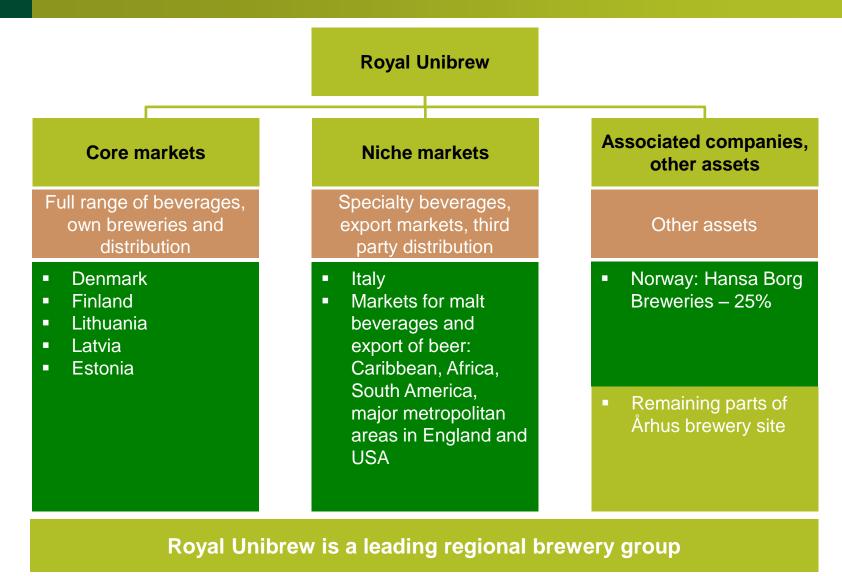
Focus on:

- Markets and segments in which Royal Unibrew holds or may achieve a considerable position
- Innovation and development of Royal Unibrew's products and brands
- Operational efficiency
- Maintaining Royal Unibrew's financial flexibility, competitiveness and strategic maneuverability through an appropriate capital structure





Royal Unibrew after acquisition of Hartwall in Q3 2013





Hartwall acquisition takes Royal Unibrew to a new level

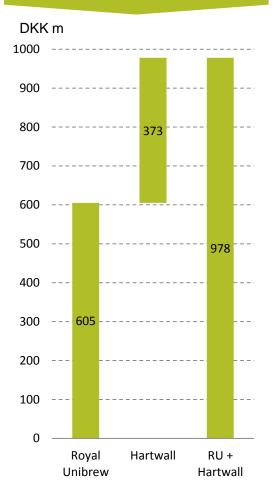
5 million more consumers

HARTWALL

Net revenue up 70%*



EBITDA close to DKK 1b*



^{*} Based on full year 2012 figures, DKK



Hartwall – multi-beverage portfolio characterized by iconic brands and innovation

Cider & RTD

- Best known cider
 - 18% market share
- RTD most preferred brand
 - 48% market share









Soft drinks & waters

- #2 in energy drinks
 - 26% market share
- Strongest water brand
 - 34% market share

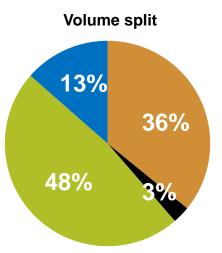












Beer

- #2 in branded beer
 - 22% market share









Other

- Top selling wine and spirit products
 - 8% market share











Transaction rationale

It is Royal Unibrew's strategy to be a focused strong regional brewer within beer, malt beverages and soft drinks holding leading positions in the markets or the segments in which we operate

- In line with corporate strategy
 - Expansion of a strong Nordic/Baltic platform solid #2 position in the region
 - Improved reach and strengthened partnerships
- Market position in line with strategy
 - Hartwall's position as clear #2 in Finland fits with our ambition of building leading positions
- Within our core competencies
 - Hartwall is a multi-beverage company operating in a mature market with border trade; an environment very similar to Denmark
 - Leveraging Danish competencies of development and efficiency improvements
 - Partnership with management and employees; exchange of best practices

Strategy Focus Competencies

Royal Unibrew and Hartwall - a good strategic match



Transaction rationale – growing the earnings base (Pro forma 2012 figures)

Million DKK	Royal Unibrew*	Hartwall	Combined
Volume, HL m	5.4	3.0	8.4
Revenue	3,330	2,302	5,632
EBITDA	605	373	978
EBIT	480	209	689
EBITDA margin, %	18.2	16.2	17.4
EBIT margin, %	14.4	9.1	(11,7**) 12.2
Employees	1,635	862	2,497

^{*} Excluding Impec. ** EBIT-margin including estimated amortisation derived from the acquisition.

- Unique chance to create a stronger and more diversified business platform
- Larger and broader earnings base and expansion of portfolio of own brands



Financial implications and long-term targets

- Acquisition to boost revenue and operating profit
- Acquisition expected to lift net profit and earnings per share before integration costs from 2014
- Dividends and share buy-backs on hold until 2015 to accelerate debt reduction
- Future distributions to be based on higher earnings and larger cash flow

	Targets	Status
Equity ratio	Minimum 30%	Unchanged target
NIBD/EBITDA	Maximum 2.5x	 Unchanged target
Ordinary distribution	40-60% of net resultShare buy-backs	 Unchanged policy, dividends and share buy-backs expected to be resumed in 2015
Extraordinary distribution	• DKK 500m	 Remaining program cancelled (DKK 400m)
Earnings	EBIT margin of 14%	NEW: EBIT margin of 13%



Q3 2013: Strengthening of market positions and result

- Organic volume increase of 11%
- Organic net revenue increase of 10%
- Strengthening of market positions
- Continued solid growth of Malt Beverages
- Organic EBIT increase of 11% to DKK 449m
- Free cash flow of DKK 357m
- Hartwall performance as expected and integration on track
- Divesture of the Aarhus site progressing as expected
- RU FY2013 outlook slightly increased





Q3 2013: Financial performance slightly better than expected

DKKm

P&L items:	1-3Q2013	1-3Q2012	% change
Net revenue	3.056	2.670	14%
Gross margin	51,6%	50,7%	2%
EBIT	449	400	12%
EBIT margin	14,7%	15,0%	-2%
Profit before tax	447	397	13%
Consolidated profit	356	299	19%
Balance sheet items:			
Net interest bearing debt	2.604	404	544%
Net working capital	-583	-171	241%
Total assets	7.235	3.063	136%
Equity	2.025	1.336	52%
Equity ratio	28,0%	43,6%	-36%



Outlook 2013 including Hartwall as of closing

DKK million	Updated Outlook 2013*	Previous Outlook 2013*	Actual 2012**
Net revenue	4,340 – 4,425	4,065 – 4,225	3,430
EBITDA	695 – 735	655 – 720	611
EBIT	510 – 550	460 – 525	485

^{*} Before integration cost but including DKK 15m in transaction cost

^{**} In 2012 net revenue of DKK 100m, EBITDA of DKK 6m, and EBIT of DKK 5m was realized in Impec





Contacts



Henrik Brandt President & CEO



Lars Jensen CFO

Royal Unibrew A/S

Faxe Allé 1 DK-4640 Faxe

Denmark

Telephone: +45 56 77 15 13

Facsimile: +45 56 71 47 64

www.royalunibrew.com investorrelations@royalunibrew.com



Shareholder Structure

Largest shareholders

- Chr. Augustinus Fabrikker A/S 11%
- Hartwall Capital Oy Ab 9,4%
- Skagen 8,9%
- ATP 5,2%
- Approx 17,000 shareholders in total

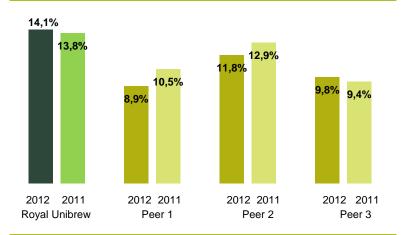
One share class

No restrictions in ability to pay dividend or buy back shares

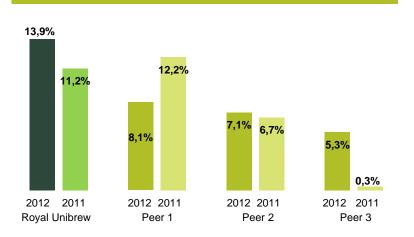


Solid performance vs. peers 2012/2011

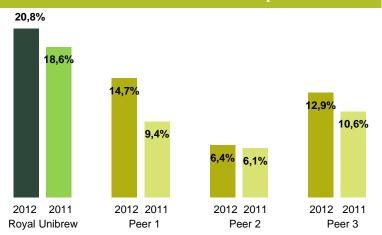




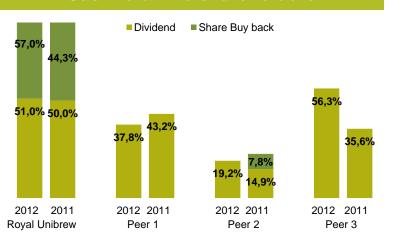
Free cash flow - % of revenue



Return on invested capital



Cash return to shareholders



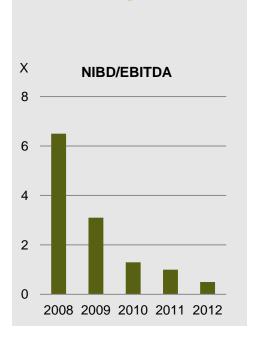
Note: Where relevant, performance figures have been adjusted to eliminate differences caused by non-allocation of central cost



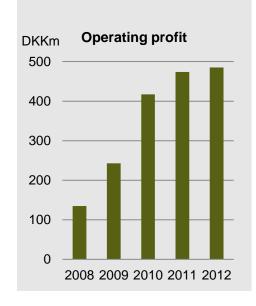
Royal Unibrew – financial performance 2008-2012

Turnaround initiated late 2008

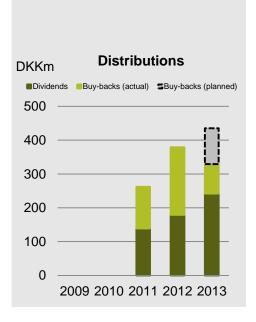
Operating improvements and sale of non-core assets



Several commercial efforts and efficiencies

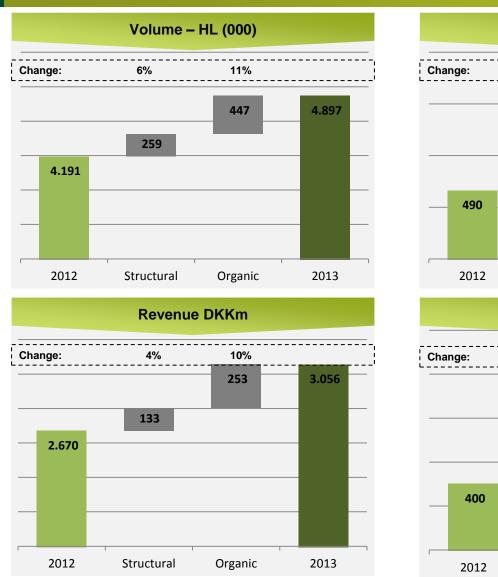


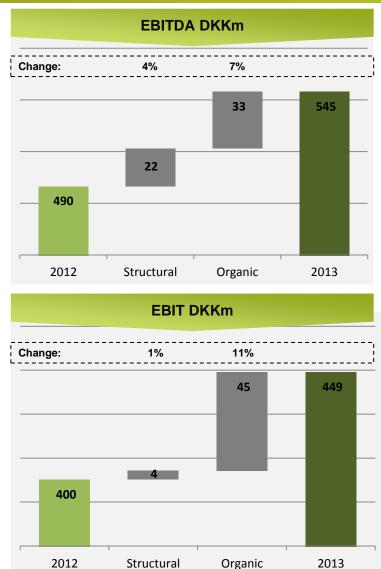
Creating shareholder value





Q3 2013: Organic increase in net revenue and EBIT

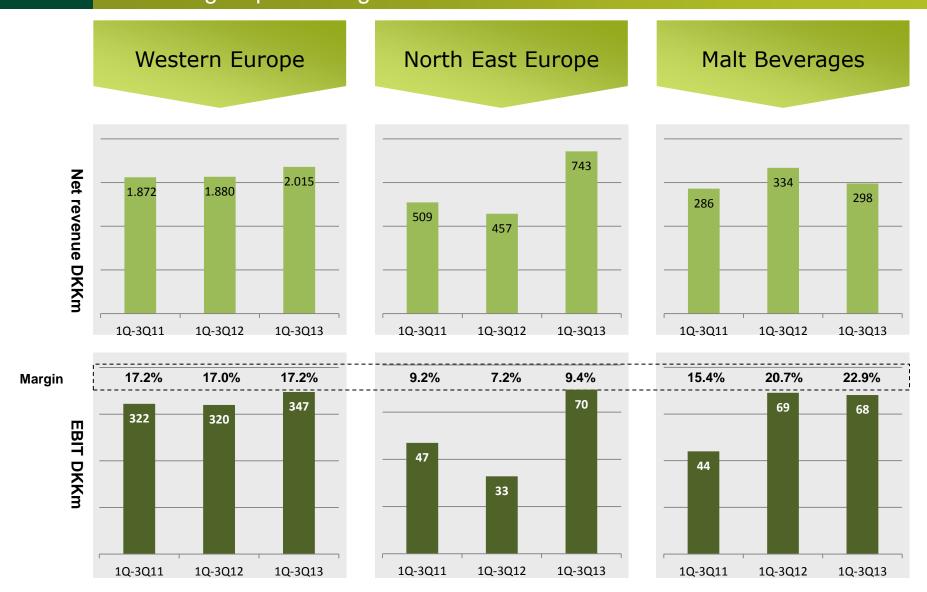






Q3 2013:

EBIT up in Western & North East Europe. Unchanged in Malt Beverages. EBIT-margin up in all segments





Q3 2013: Hartwall acquisition

- EV of DKK 3.3 billion
- Paid to Heineken for 100% of the shares in Hartwall DKK 2.8 billion
- NIBD in Hartwall DKK -109 million
- Difference from EV to is cash payment to Heineken
 - Factoring for accounts receivables
 - Various regulations agreed with Heineken
- Consolidation as of 23 August 2013



Q3 2013: Hartwall integration

- Progressing as planned
- New Finnish CEO in place late October
- Focus on the commercial agenda
- Focus on disentanglement
- Focus on integration opportunities