

SEB Nordic Large Cap Seminar 25 August 2022

Lars Vestergaard, CFO Royal Unibrew A/S

ROYAL UNIBREW SEB Large Cap Seminar 2022

Disclaimer

This presentation contains forward-looking statements, including statements about the Group's sales, revenue, earnings, spending, margins, cash flows, inventories, products, actions, plans, strategies, objectives and guidance with respect to the Group's future operating results. Forward-looking statements include, without limitation, any statement that may predict, forecast, indicate or imply future results, performance or achievements, and may contain the following words or phrases "believe, anticipate, expect, estimate, intend, plan, project, will be, will continue, likely to result, could, may, might", or any variations of such words or other words with similar meanings. Any such statements involve known and unknown risks, estimates, assumptions and uncertainties that could cause the Group's actual results, performance or industry results to differ materially from the results expressed or implied in such forward-looking statements. Royal Unibrew assumes no obligation to update or adjust any such forward-looking statements (except for as required under the disclosure requirements for listed companies) to reflect actual results, changes in assumptions or changes in other factors affecting such forwardlooking statements.


Some important risk factors that may have direct bearing on the Group's actual results include, but are not limited to: economic and political uncertainty (including interest rates and exchange rates), financial and regulatory developments, development in the demand for the Group's products, introduction of and demand for new products, changes in the competitive environment and the industry in which the Group operates, changes in consumer preferences, increasing industry consolidation, the availability and pricing of raw materials and packaging materials, cost of energy, production– and distribution–related issues, information technology failures, breach or unexpected termination of contracts, price reductions resulting from market–driven price reductions, determination of fair value in the opening balance sheet of acquired entities, litigation, pandemic, environmental issues and other unforeseen factors.

New risk factors may emerge in the future, which the Group cannot predict. Furthermore, the Group cannot assess the impact of each factor on the Group's business or the extent to which any individual risk factor, or combination of factors, may cause results to differ materially from those contained in any forward-looking statement. Accordingly, forward-looking statements should not be relied on as a prediction of actual results

Strong topline momentum

Outlook maintained

- Strong topline development with 5% (H1 2022: 2%) organic volume growth and 15% (H1 2022: 15%) organic revenue growth
- Organic EBIT decline of 13% (H1 2022: -13%) driven by input price increases and investments in the organization
- Acquisitions contributed almost DKK 60 million to EBIT in the quarter
- Free cash flow of DKK 669 (Q2 2021: DKK 785 million)
- Full-year outlook for net revenue of DKK 10,700-11,700 million and an EBIT of DKK 1,700-1,850 million is maintained





An eventful half-year

- The first half of 2022 positively impacted by the re-opening. On-Trade grew by double-digit percentages across all markets
- The events business has also returned in the second quarter
- Off-Trade volumes declined in parallel with the On-Trade channel coming back
- Russia's invasion of Ukraine initiated a large second wave of input price increases
- New can line inaugurated and commissioned increasing the can capacity in Faxe by approx. 25% – the line adds new sustainable packaging solutions that will reduce our use of plastic
- New PET line in Finland to support sales growth and small packaging formats
- We are in the process of establishing our full scope 3 footprint and therefore on track to reduce our entire supply chain's emissions by 50% by 2030

Results for H1 2022 - business segments

NORTHERN EUROPE

DENMARK, GERMANY, FINLAND, LATVIA, LITHUANIA, ESTONIA, NORWAY AND SWEDEN

VOLUME (up by 5%)

537_{mDKK}

(down by 1%)

4,897 thl 4,052 mDKK

NET REVENUE (up by 41%)

13.3%

EBIT-MARGIN (down by 5.6pp)

WESTERN EUROPE

ITALY AND FRANCE

924

VOLUME (up by 49%)

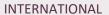
129_{mDKK}

EBIT (up by 4%) 762_{mDKK}

NET REVENUE (up by 41%)

16.9%

EBIT-MARGIN (down by 6.0pp)



65 MARKETS IN AMERICAS AND EMEAA

679 th

VOLUME (up by 1%)

67_{mDKK}

(down by 29%)

560_{mDKK}

NET REVENUE (up by 15%)

12.0%

EBIT-MARGIN (down by 7.6pp)







Financial performance Q2 and H1 2022

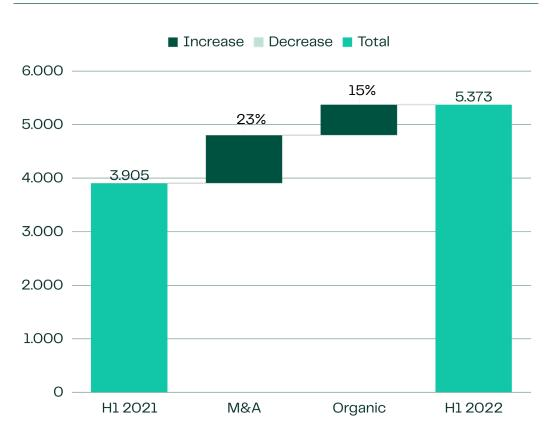
- Strong topline development supported by the re-opening of the On-Trade
- Solid organic price/mix driven by price increases and higher On-Trade sales
- EBIT declined to DKK 720 million, but is still above H1 2019 levels
- EBIT margin decline explained by input price increases following the war in Ukraine, dilution from acquisitions and investments in the organization
- The free cash flow declined to DKK 310 million impacted by a negative development in working capital and higher capex

mDKK	Q2 2022	Q2 2021	Change	H1 2022	H1 2021	Change
Volume (thl)	3,840	3,421	12%	6,500	5,957	9%
Net revenue	3,211	2,300	40%	5,373	3,905	38%
EBIT	511	521	-2%	720	750	-4%
EBIT margin	15.9%	22.7%	-6.7 pp	13.4%	19.2%	-5.8 pp
Free cash flow	669	785	-15%	310	683	-55%

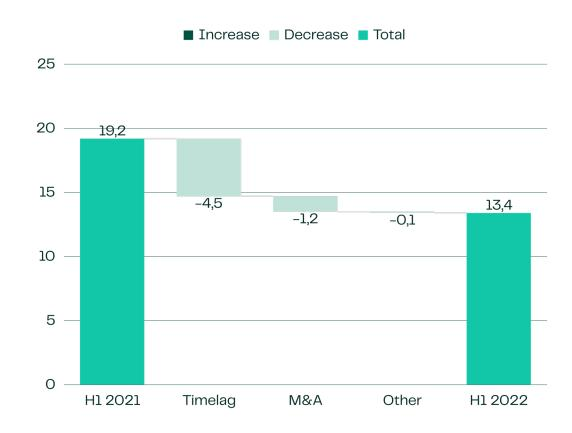


Profitability - EBIT margin (%)

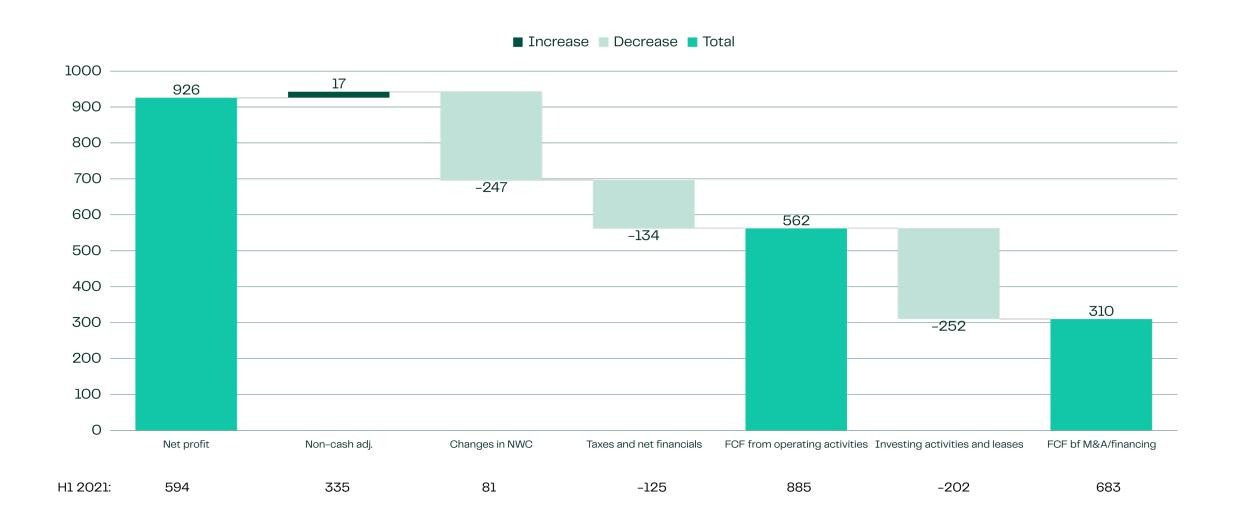
Revenue bridge (mDKK)



EBIT margin bridge (%)



Free cash flow H1 2022 (mDKK)



Outlook 2022

- Russia's invasion of Ukraine impacted our cost base by an additional approx. DKK 300 million in Q1
- Especially energy prices have continued up in Q2 2022 having an additional negative impact of around DKK 100 million on 2022 EBIT
- The summer weather in the Nordics has been less sunny than normal with a negative effect on EBIT of around DKK 50 million
- First signs of consumer downtrading has been detected, but we do not expect a significant impact. In combination with the high level of macro economic uncertainty, we are taking actions to further reduce costs
- No impact from COVID-19 related restrictions included for H2 2022
- The announced acquisitions of Aqua d'Or (now expected to close in Q4) and Amsterdam Brewery (expected to close in Q3) are not included in the outlook
- Full-year outlook for net revenue of DKK 10,700-11,700 million and an EBIT of DKK 1,700-1,850 million is maintained

Management agenda

- Average price up to reach an unchanged gross profit pr hl
- Manage cost pressure
- Monitor market development following price increases
- Integrate and execute on acquired businesses
- Manage capex to ensure capacity and fulfillment of ESG ambitions
- Manage commercial spending to exploit growth opportunities and changes in consumer behavior





Thank you for your attention